

# **Washington State Gambling Commission**

# CARD ROOM LICENSEES

Gambling Statistics for Fiscal Year Ended June 30, 2016

| Rank | County    | Name                           | License<br>Number | Gross<br>Receipts | Prizes<br>Paid | Net<br>Receipts | Local<br>Gambling<br>Taxes |
|------|-----------|--------------------------------|-------------------|-------------------|----------------|-----------------|----------------------------|
| 1    | KING      | ROMAN CASINO                   | 67-00057          | \$16,762,713      | \$1,958,098    | \$14,804,615    | \$1,842,799                |
| 2    | CLARK     | THE PALACE                     | 67-00010          | \$12,583,392      | \$0            | \$12,583,392    | \$1,258,340                |
| 3    | CLARK     | LAST FRONTIER                  | 67-00055          | \$10,253,033      | \$430,916      | \$9,822,117     | \$1,025,303                |
| 4    | KING      | GREAT AMERICAN CASINO/TUKWILA  | 67-00012          | \$10,228,694      | \$0            | \$10,228,694    | \$1,022,869                |
| 5    | KING      | RIVERSIDE CASINO               | 67-00187          | \$10,146,435      | \$0            | \$10,146,435    | \$1,014,644                |
| 6    | SNOHOMISH | GREAT AMERICAN CASINO/EVERETT  | 67-00194          | \$9,412,771       | \$0            | \$9,412,771     | \$941,278                  |
| 7    | KING      | MACAU CASINO                   | 67-00319          | \$8,704,286       | \$73,000       | \$8,631,286     | \$870,428                  |
| 8    | KING      | GOLDIE'S SHORELINE CASINO      | 67-00016          | \$7,764,059       | \$0            | \$7,764,059     | \$776,406                  |
| 9    | FRANKLIN  | CRAZY MOOSE CASINO/PASCO       | 67-00281          | \$7,742,265       | \$62,596       | \$7,679,669     | \$774,227                  |
| 10   | KING      | CASINO CARIBBEAN               | 67-00238          | \$7,575,327       | \$48,500       | \$7,526,827     | \$833,285                  |
| 11   | KING      | FREDDIE'S CLUB                 | 67-00327          | \$7,333,343       | \$238,881      | \$7,094,462     | \$735,373                  |
| 12   | CLARK     | NEW PHOENIX                    | 67-00005          | \$6,993,846       | \$429,073      | \$6,564,773     | \$699,384                  |
| 13   | KING      | SILVER DOLLAR CASINO/RENTON    | 67-00305          | \$6,930,987       | \$174,583      | \$6,756,404     | \$693,099                  |
| 14   | KING      | SILVER DOLLAR CASINO/SEATAC    | 67-00299          | \$6,506,360       | \$116,378      | \$6,389,982     | \$650,636                  |
| 15   | COWLITZ   | LUCKY 21 CASINO                | 67-00322          | \$6,503,241       | \$3,150        | \$6,500,091     | \$260,129                  |
| 16   | KING      | IRON HORSE CASINO              | 67-00192          | \$6,402,211       | \$391,966      | \$6,010,245     | \$247,224                  |
| 17   | PIERCE    | CHIPS CASINO/LAKEWOOD          | 67-00020          | \$6,215,238       | \$0            | \$6,215,238     | \$683,676                  |
| 18   | PIERCE    | PALACE CASINO LAKEWOOD         | 67-00028          | \$5,979,589       | \$0            | \$5,979,589     | \$657,755                  |
| 19   | PIERCE    | GREAT AMERICAN CASINO/LAKEWOOD | 67-00184          | \$5,611,724       | \$0            | \$5,611,724     | \$617,290                  |
| 20   | SNOHOMISH | ROYAL CASINO                   | 67-00301          | \$5,452,278       | \$76,288       | \$5,375,990     | \$545,227                  |
| 21   | KING      | CLUB HOLLYWOOD CASINO          | 67-00303          | \$5,101,168       | \$88,166       | \$5,013,002     | \$509,117                  |

| Rank | County    | Name                                    | License<br>Number | Gross<br>Receipts | Prizes<br>Paid | Net<br>Receipts | Local<br>Gambling<br>Taxes |
|------|-----------|---|-------------------|-------------------|----------------|-----------------|----------------------------|
| 22   | YAKIMA    | CASINO CARIBBEAN                        | 67-00093          | \$5,044,179       | \$127,828      | \$4,916,351     | \$504,418                  |
| 23   | PIERCE    | MACAU CASINO                            | 67-00239          | \$5,042,412       | \$92,061       | \$4,950,351     | \$556,359                  |
| 24   | KING      | WIZARDS CASINO                          | 67-00287          | \$5,025,059       | \$219,000      | \$4,806,059     | \$401,892                  |
| 25   | SPOKANE   | BLACK PEARL RESTAURANT & CARD ROOM      | 67-00321          | \$4,773,757       | \$158,131      | \$4,615,626     | \$286,425                  |
| 26   | THURSTON  | HAWKS PRAIRIE CASINO                    | 67-00091          | \$4,635,304       | \$270,655      | \$4,364,649     | \$364,589                  |
| 27   | SNOHOMISH | SILVER DOLLAR CASINO/MILL CREEK         | 67-00302          | \$4,600,991       | \$53,323       | \$4,547,668     | \$460,100                  |
| 28   | BENTON    | COYOTE BOB'S CASINO                     | 67-00282          | \$4,325,893       | \$46,651       | \$4,279,242     | \$432,590                  |
| 29   | SNOHOMISH | RED DRAGON CASINO                       | 67-00315          | \$3,728,721       | \$87,498       | \$3,641,223     | \$372,872                  |
| 30   | SNOHOMISH | CRAZY MOOSE CASINO II/MOUNTLAKE TERRACE | 67-00283          | \$3,648,975       | \$50,942       | \$3,598,033     | \$364,897                  |
| 31   | KITSAP    | ALL STAR CASINO                         | 67-00058          | \$3,154,307       | \$97,320       | \$3,056,987     | \$63,086                   |
| 32   | KING      | FORTUNE CASINO                          | 67-00329          | \$2,969,486       | \$193,764      | \$2,775,722     | \$296,927                  |
| 33   | KING      | DIAMOND LIL'S                           | 65-07431          | \$2,951,194       | \$35,530       | \$2,915,664     | \$291,846                  |
| 34   | KING      | ROXY'S BAR & GRILL                      | 67-00231          | \$2,890,938       | \$65,790       | \$2,825,148     | \$298,164                  |
| 35   | YAKIMA    | NOB HILL CASINO                         | 67-00173          | \$2,837,727       | \$15,600       | \$2,822,127     | \$283,772                  |
| 36   | COWLITZ   | UBET CASINO                             | 67-00039          | \$2,818,000       | \$57,185       | \$2,760,815     | \$27,812                   |
| 37   | DOUGLAS   | BUZZ INN STEAKHOUSE/EAST WENATCHEE      | 67-00183          | \$2,586,680       | \$30,275       | \$2,556,405     | \$206,934                  |
| 38   | WHATCOM   | SLO PITCH PUB & EATERY                  | 67-00038          | \$2,520,709       | \$0            | \$2,520,709     | \$252,071                  |
| 39   | BENTON    | LUCKY BRIDGE CASINO                     | 67-00324          | \$2,411,361       | \$88,465       | \$2,322,896     | \$235,071                  |
| 40   | GRANT     | PAPAS CASINO RESTAURANT & LOUNGE        | 67-00004          | \$2,363,843       | \$0            | \$2,363,843     | \$235,692                  |
| 41   | SPOKANE   | LILAC LANES & CASINO                    | 67-00267          | \$1,763,275       | \$42,200       | \$1,721,075     | \$83,677                   |
| 42   | KING      | THE HIDEAWAY                            | 65-07236          | \$1,761,893       | \$26,044       | \$1,735,849     | \$176,187                  |

| Rank | County      | Name                                     | License<br>Number | Gross<br>Receipts | Prizes<br>Paid | Net<br>Receipts | Local<br>Gambling<br>Taxes |
|------|-------------|--|-------------------|-------------------|----------------|-----------------|----------------------------|
| 43   | DOUGLAS     | CLEARWATER SALOON & CASINO               | 67-00328          | \$1,730,712       | \$34,630       | \$1,696,082     | \$138,296                  |
| 44   | BENTON      | JOKER'S CASINO SPORTS BAR & FIESTA CD RM | 67-00006          | \$1,727,484       | \$0            | \$1,727,484     | \$172,746                  |
| 45   | KING        | CARIBBEAN CARDROOM                       | 67-00285          | \$1,708,812       | \$100,400      | \$1,608,412     | \$187,969                  |
| 46   | SPOKANE     | ACES CASINO ENTERTAINMENT                | 67-00325          | \$1,274,230       | \$4,000        | \$1,270,230     | \$44,861                   |
| 47   | ASOTIN      | LANCER LANES/REST AND CASINO             | 67-00276          | \$1,028,847       | \$66,006       | \$962,841       | \$62,474                   |
| 48   | WHITMAN     | Z'S RESTAURANT AT ZEPPOZ                 | 67-00209          | \$998,542         | \$760          | \$997,782       | \$65,110                   |
| 49   | YAKIMA      | RC'S                                     | 67-00232          | \$973,859         | \$0            | \$973,859       | \$97,085                   |
| 50   | KING        | FORTUNE POKER                            | 65-07446          | \$906,058         | \$1,160        | \$904,898       | \$90,606                   |
| 51   | KITTITAS    | WILD GOOSE CASINO                        | 67-00212          | \$747,004         | \$0            | \$747,004       | \$59,648                   |
| 52   | WALLA WALLA | THE GETAWAY CASINO                       | 67-00332          | \$477,855         | \$0            | \$477,855       | \$37,509                   |
| 53   | KING        | PALACE TUKWILA                           | 67-00333          | \$120,627         | \$18,000       | \$102,627       | \$23,892                   |
| 54   | PIERCE      | OSJ RESTAURANT                           | 65-07300          | \$71,955          | \$0            | \$71,955        | \$7,914                    |
| 55   | PIERCE      | CHEERS LAKEWOOD BAR & GRILL              | 65-07411          | \$33,084          | \$6,961        | \$26,123        | \$2,618                    |
| 56   | ASOTIN      | FOE 03936                                | 60-00412          | \$23,610          | \$0            | \$23,610        | \$1,418                    |
| 57   | ISLAND      | MARIO'S PIZZA                            | 65-01528          | \$20,670          | \$0            | \$20,670        | \$0                        |
| 58   | KING        | LUCKY DRAGONZ CASINO                     | 65-07413          | \$18,674          | \$49,190       | -\$30,516       | \$2,054                    |
| 59   | JEFFERSON   | HIGHWAY TWENTY ROADHOUSE                 | 65-02028          | \$13,133          | \$0            | \$13,133        | \$514                      |
| 60   | KLICKITAT   | CHIPS BAR AND GRILL                      | 65-07367          | \$12,642          | \$371          | \$12,271        | \$0                        |
| 61   | PACIFIC     | LOOM 02362                               | 60-00478          | \$6,384           | \$0            | \$6,384         | \$638                      |
| 62   | SNOHOMISH   | SNOHOMISH SENIORS                        | 60-00359          | \$3,543           | \$2,307        | \$1,236         | \$209                      |
| 63   | MASON       | BPOE 02467                               | 60-00532          | \$350             | \$0            | \$350           | \$0                        |

| Rank | County  | Name                       | License<br>Number | Gross<br>Receipts | Prizes Paid | Net Receipts  | Local<br>Gambling<br>Taxes |
|------|---------|----------------------------|-------------------|-------------------|-------------|---------------|----------------------------|
| 64   | SPOKANE | BIG DADDYS CBG             | 67-00180          | \$0               | \$0         | \$0           | \$0                        |
| 65   | KING    | GREAT AMERICAN CASINO/KENT | 67-00206          | \$0               | \$0         | \$0           | \$0                        |
| 66   | SPOKANE | SWINGING DOORS             | 65-01303          | \$0               | \$0         | \$0           | \$0                        |
| 67   | KITSAP  | MOONDOGS TOO               | 65-07208          | \$0               | \$0         | \$0           | \$0                        |
| 68   | KING    | DRIFT ON INN               | 65-07420          | \$0               | \$140       | -\$140        | \$0                        |
| 69   | KING    | SPOT SPORTS BAR & GRILL    | 65-00191          | \$0               | \$0         | \$0           | \$0                        |
| 70   | WHATCOM | KINISKI'S REEF TAVERN      | 65-07051          | \$0               | \$0         | \$0           | \$0                        |
| 71   | YAKIMA  | SAFARI RESTAURANT          | 65-06948          | \$0               | \$0         | \$0           | \$0                        |
|      |         |                            |                   |                   |             |               |                            |
| •    |         |                            |                   |                   |             |               |                            |
|      |         | Total                      | 71                | \$253,955,739     | \$6,133,782 | \$247,821,957 | \$23,849,431               |
|      |         | Zero Gross Receipts        | 8                 |                   |             |               |                            |
|      |         | Other Gross Receipts       | 63                |                   |             |               |                            |

#### **Card Room Notes**

#### (1) Gambling gross receipts:

- a. House-banked operators gambling gross receipts: net win & fees collected.
- b. Nonhouse-banked/social operators gambling gross receipts: fees collected.

<u>Net win</u>: total money taken in by the house-banked tables, less the amount paid out in winning hands.

<u>Fees collected</u>: total amount of fees collected for allowing persons to play cards. Fees includes several methods of collections, grouped into three types:

a. Time: charging for time at the tables, in half-hour, hour or other increments.

Rake: charging a percentage of the total amount wagered by players during one hand.

By hand: charging a fixed amount to play in each hand.

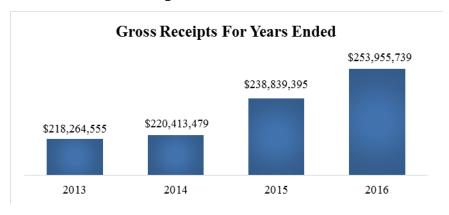
- b. Administrative: fees are the portion of player-supported jackpots that the operator charges for administering the player-supported jackpot.
- c. Tournament: includes fees collected from players to enter a card tournament, less buy-ins and food/drink given to players, or other.
- (2) **Prizes Paid:** the combined total of cash prizes paid out and the cost to the licensee of all merchandise awarded as prizes.

<u>Tournament:</u> actual cost to the licensee of cash and/or merchandise provided to entrants to promote a card tournament.

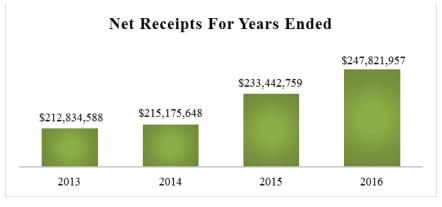
Other: includes operator-supported jackpot seed money for nonhouse-banked rooms.

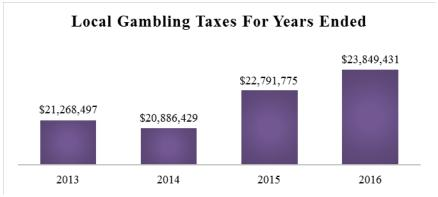
(3) Revenues and expenses are for gambling purposes only, and do not reflect all operating costs of non-gambling portions of the business or organization.

#### **Comparison of Activities**











#### **Washington State Gambling Commission**

Legal and Records Unit

Mailing Address: P.O. Box 42400

Olympia, WA 98504-2400

Headquarters: 4565 7th Avenue S.E.

Lacey, WA 98503

Website: www.wsgc.wa.gov

Twitter: https://twitter.com/WAGambling

YouTube: <a href="https://www.youtube.com/user/WSGC1973">https://www.youtube.com/user/WSGC1973</a>

Numbers are based on licensed organizations reporting to the Gambling Commission. Please advise if you have any questions or if you request further assistance about this report.

Name: Xinyu (Cindy) Wang. Email: <a href="mailto:cindy.wang@wsgc.wa.gov">cindy.wang@wsgc.wa.gov</a>.

Phone: 800-345-2529, ext. 3470 or 360-486-3470.